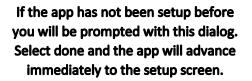
## SafeGuard DVR iPhone/iPod/iPad and Android App Setup instructions

For Apple devices search for DIVIS on the App Store. For Android search for DIVIS on Google Play. Select and install the app with the icon below and the name 'DiViS DVR Viewer' \*The screens displayed are from the iPhone, however the Android screens are similar.




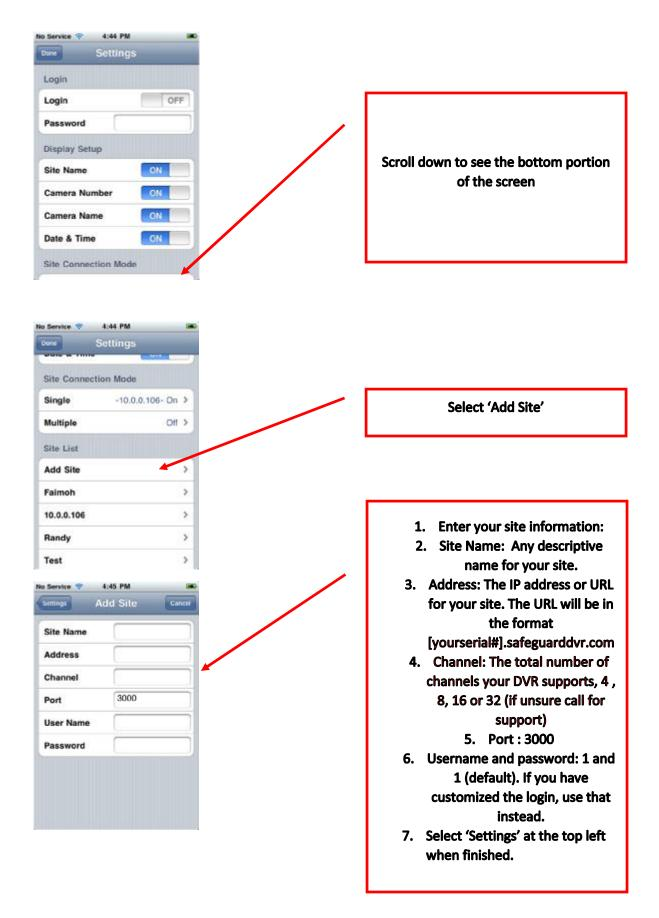
Select the Divis icon to launch the app.

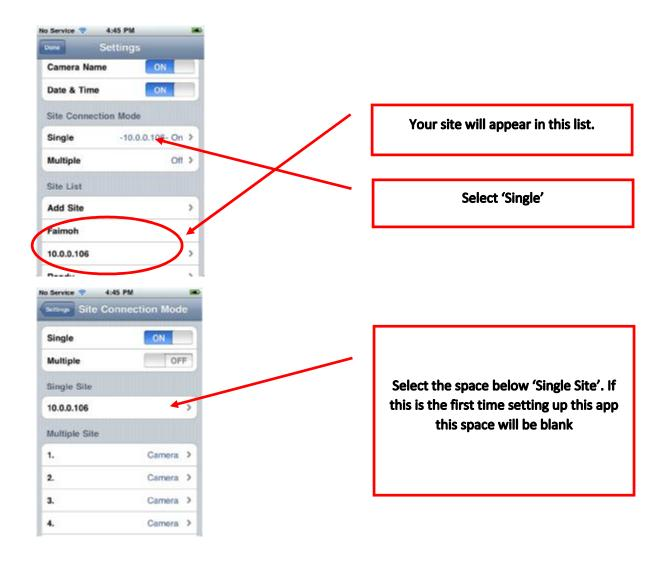




Otherwise, see the screen below.



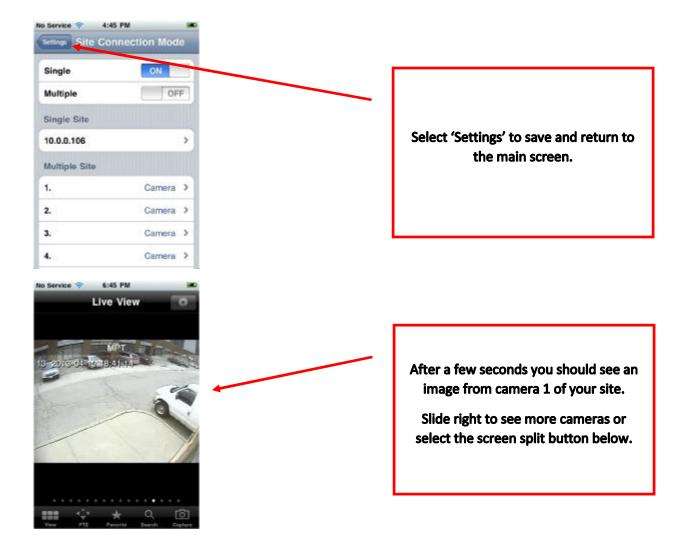






The name of the site you created earlier will appear in this list here. Select the site and a checkmark will appear next to it.

Select 'Site Connection Mode' at the top left to save and return to the previous screen.



## **Favorites**

No Service 🛜 4:46 PM Close Favorites

Add Site

No Service 😤

Office

.?123

Favorite Name

4:45 PM Favorites Add Favorites Cancel

QWERTYUIOP

ASDFGHJKL

ZXCVBNM

space



If you have setup several sites, you will find it convenient to add each site to your favorites list for quick access.

**\*\*\*NOTE:** You must connect to each site by selecting them from the 'Single Site' list described above and follow the steps below on each connection.

Select 'Favorites'

Select "Add Site'

Enter a name for the site you are currently connected to.

This name can be the same as the site name.

Select 'Favorites' at the top left to save and return to the previous screen.

